

## Are you emergency power ready?

The Powertron<sup>®</sup> Tap Box makes your facility "emergency power ready," avoiding the clumsy, costly and time consuming process of connecting temporary power. The installation of a Powertron<sup>®</sup> Tap Box allows you to:



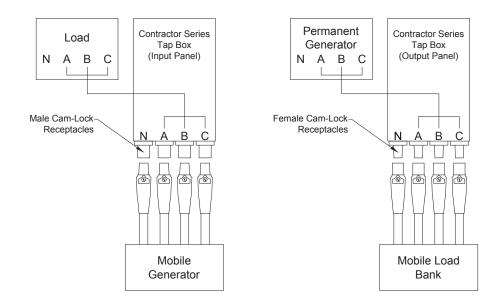
- Establish a quick connection during power outages and load banking
- Predetermine load requirements, generator sizing and cable lengths
- Identify proper location for the temporary generator; minimizing disruption
- Improve safety and security by eliminating exposed cables and clutter





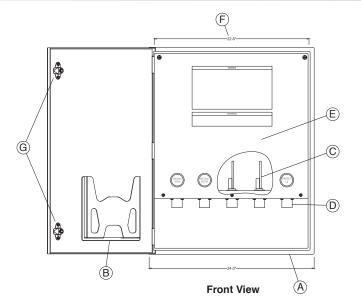
Technical Data			
Rating	400 Amps, 3 Phase, 4 Pole, 5 Wire, 208Y/120 VAC, 240/120 VAC, 480Y/277 VAC, or 600/347 VAC		
Enclosure	Wall mount, mild steel or stainless steel, weather tight enclosure		
Dimensions	30"H x 24"W x 12"D		
Incoming Utility Power Connection	Tin plated copper bus bar		
Completed Assembly Safety Agency Approved	cULus Listed 1008 Control # 47HY Product ID: Enclosed Power Inlet   cULus Listed 1773 Control # XCKT Product ID: Enclosed Power Outlet		
Short Circuit Rating	35,000kA		

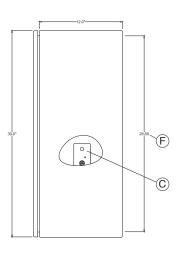
### Typical One Line Diagram (Input & Output Panels)



# **POWERTRON**°

#### **Emergency Power Ready**





**Right View** 

Enclosure Specifications								
Туре	Height	Width	Depth	Material	Color/Finish	Unit Weight	Shipping Weight	
NEMA 3R	30"	24"	12"	Mild Steel	ANSI 61 Gray	80 lbs.	130 lbs.	
				Stainless Steel	Clear Brushed Finish	80 lbs.	130 lbs.	

CABLE CONNECTORS		FIELD ASSEMBLED KIT (Not Included)		
Lug Type	Available Cable Sizes	Kit Includes		
Mechanical Lug	6 STR to 600 Kcmil	(5) Lugs & Hardware		
Compression Lug	250 Kcmil to 600 Kcmil	(5) Lugs & Hardware		

Standard Components				
А	Trapped Cable Door with gravity plate to cover openings			
В	Literature Holder Read and follow the component manufacturer's instructions and warnings provided			
С	(5X) Copper Bus Bar, Tin Plated per bus bar mounting holes 0.50" dia.			
D	Series 16, 400 Amp, 600 VAC, Single Pole Cam-Lock Receptacle			
Ε	Removable Panel Cover			
F	Mounting Hole Pattern – (4X) 0.50" dia.			
G	Quarter Turn Twist Lock Handle (Non-Locking)			

#### **Ordering Information**

#### TBQCCM04-AWMS480



Voltage	Ground	Neutral	L1	L2	L3	# of Rows
208Y/120	GRN	WHT	BLK	RED	BLU	x1 Row
240/120	GRN	WHT	BLK	RED	BLU	x1 Row
480Y/277	GRN	WHT	BRN	ORG	YEL	x1 Row
600/347	GRN	WHT	BLK	RED	BLU	x1 Row

 ${\it POWERTRON^*}$  Tap Box Warranty and Terms and Conditions of Sale are available upon request or at www.powertronsolutions.com